Fund - Manager wise Scheme Performance

BOI AXA Overnight Fund - Regular Plan - Growth Option - PERFORMANCE (as on October 31, 2021)

Fund Manager - Mithraem Bharucha				Current Value of Standard Investment of ₹ 10000 in the			
Period [®]	Scheme Returns (%) ^	Benchmark Returns (CRISIL Overnight Index) (%)	Additional Benchmark Returns (CRISIL 1 Year T-bill Index) (%)	Scheme Returns (₹)	Benchmark Returns (CRISIL Overnight Index) (₹)	Additional Benchmark Returns (CRISIL 1 Year T-bill Index) (₹)	
7 Days	3.2846%	3.3340%	-0.5861%	Not Applicable			
15 Days	3.2897%	3.3291%	0.1837%				
30 Days	3.2153%	3.2447%	1.4313%	1			
1 year	3.1068%	3.1981%	3.5098%	10,311	10,320	10,351	
3 years	NA	NA	NA	NA	NA	NA	
5 years	NA	NA	NA	NA	NA	NA	
Since inception*	3.3017%	3.2629%	4.7522%	10,589	10,582	10,852	

[^] Past performance may or may not be sustained in the future. *Date of Allotment - January 28, 2020.

@ In case, the start date or the end date of the concerned period is a non-business day, the NAV of the previous business day is considered for computation of returns.

- 1. Mr. Mithraem Bharucha has been managing this scheme w.e.f. August 17, 2021. In addition to this, he manages 3 open ended scheme, and co-manages 1 open ended scheme of BOI AXA Mutual Fund.
- 2. Period for which scheme's performance has been provided is computed basis on last day of the Month-end preceding the date of publication.
- 3. Different plans shall have a different expense structure. The performance details provided herein are of Regular plan.

BOI AXA Flexi Cap Fund** (Formerly BOI AXA Multi Cap Fund) - Regular Plan - Growth Option - PERFORMANCE (as on October 29, 2021)

Fund Manager - Alok Singh				Current Value of Standard Investment of ₹ 10000 in the		
Period [®]	Scheme Returns (%) ^	Benchmark Returns (S&P BSE 500 TRI) (%)	Additional Benchmark Returns (Nifty 50 TRI) (%)	Scheme Returns (₹)	Benchmark Returns (S&P BSE 500 TRI) (₹)	Additional Benchmark Returns (Nifty 50 TRI) (₹)
1 year	70.7798%	59.4385%	53.5421%	17,053	15,923	15,336
3 years	NA	NA	NA	NA	NA	NA
5 years	NA	NA	NA	NA	NA	NA
Since inception*	67.5007%	56.0376%	51.4986%	19,930	18,128	17,426

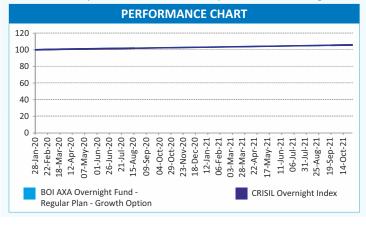
[^] Past performance may or may not be sustained in the future. *Date of Allotment - June 29, 2020.

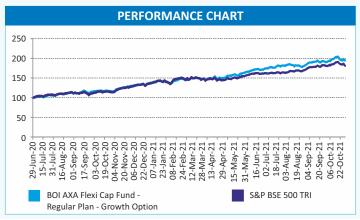
@ In case, the start date or the end date of the concerned period is a non-business day, the NAV of the previous business day is considered for computation of returns.

- 1. Mr. Alok Singh has been managing the Scheme since June 29, 2021. In addition to this scheme, he manages 5 open ended schemes and co-manages 1 open ended scheme of BOI AXA Mutual Fund.
- 2. Period for which scheme's performance has been provided is computed basis on last day of the Month-end preceding the date of publication.
- 3. Different plans shall have a different expense structure. The performance details provided herein are of Regular plan.
- **Fundamental Attributes and Name of the fund has been changed from BOI AXA Multi Cap Fund to BOI AXA Flexi Cap Fund w.e.f. February 03, 2021.

Notes

- 1. The details & returns for close ended schemes have not been disclosed as these are not comparable with other schemes.
- 2. Returns of only those schemes that have completed six months been given.





Fund - Manager wise Scheme Performance

BOI AXA Equity Debt Rebalancer Fund - Regular Plan - Growth Option - PERFORMANCE (as on October 29, 2021)

Co-Fund Managers -Ajay Khandelwal (Equity) & Mithraem Bharucha (Debt)				Current Value of Standard Investment of ₹ 10000 in the			
Period [®]	Scheme Returns (%) ^	Benchmark Returns (Nifty 50 TRI - 50% & CRISIL Short Term Bond Fund Index - 50%) (%)	Additional Benchmark Returns (Nifty 50 TRI) (%)	Scheme Returns (₹)	Benchmark Returns (Nifty 50 TRI - 50% & CRISIL Short Term Bond Fund Index - 50%) (₹)	Additional Benchmark Returns (Nifty 50 TRI) (₹)	
1 year	12.5112%	29.0024%	53.5421%	11,251	12,900	15,336	
3 years	4.5390%	14.7046%	20.8153%	11,423	15,086	17,625	
5 years	4.1463%	12.1719%	16.8055%	12,255	17,770	21,761	
Since inception*	6.8202%	11.8478%	15.4220%	16,550	23,513	29,896	

[^] Past performance may or may not be sustained in the future. *Date of Allotment - March 14, 2014.

@ In case, the start date or the end date of the concerned period is a non-business day, the NAV of the previous business day is considered for computation of returns.

- 1. Mr. Ajay Khandelwal and Mr. Mithraem Bharucha have been managing the Scheme as co- fund managers since July 15, 2019 and August 17, 2021 respectively. In addition to this scheme, Mr. Khandelwal manages 2 open ended schemes, 1 close ended scheme and is also an Assistant Fund Manager of 1 open ended scheme of BOI AXA Mutual Fund. In addition to this scheme Mr. Mithraem Bharucha manages 4 open ended schemes BOI AXA Mutual Fund.
- 2. Period for which scheme's performance has been provided is computed basis on last day of the Month-end preceding the date of publication.
- 3. Different plans shall have a different expense structure. The performance details provided herein are of Regular plan.

BOI AXA Short Term Income Fund - Regular Plan - Growth Option - PERFORMANCE (as on October 29, 2021)

Fund Manager - Mithraem Bharucha				Current Value of Standard Investment of ₹ 10000 in the			
Period [®]	Scheme Returns (%) ^	Benchmark Returns (CRISIL Short Term Bond Fund Index) (%)	Additional Benchmark Returns (CRISIL 10 Year Gilt Index) (%)	Scheme Returns (₹)	Benchmark Returns (CRISIL Short Term Bond Fund Index) (₹)	Additional Benchmark Returns (CRISIL 10 Year Gilt Index) (₹)	
1 year	3.2314%	4.8366%	1.6548%	10,323	10,484	10,165	
3 years	-3.6202%	8.5939%	8.2959%	8,954	12,803	12,698	
5 years	0.1548%	7.5383%	5.8479%	10,078	14,388	13,291	
Since inception*	4.4073%	7.9420%	5.3297%	17,424	26,748	19,513	

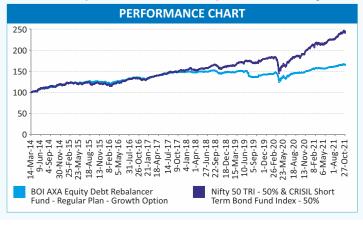
 $^{^{\}text{$\Lambda$}} \text{ Past performance may or may not be sustained in the future.} \quad \text{$^{\text{$\Psi$}}$ Date of Allotment - December 18, 2008.}$

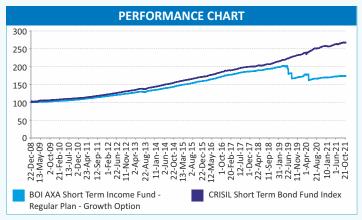
@ In case, the start date or the end date of the concerned period is a non-business day, the NAV of the previous business day is considered for computation of returns.

- 1. Mr. Mithraem Bharucha has been managing this scheme w.e.f. August 17, 2021. In addition to this, he manages 3 open ended scheme, and co-manages 1 open ended scheme of BOI AXA Mutual Fund.
- $2. \quad Period for which scheme's performance has been provided is computed basis on last day of the Month-end preceding the date of publication.$
- $3. \quad Different plans shall have a different expense structure. The performance details provided herein are of Regular plan.$

Notes

- $1. \quad \text{The details \& returns for close ended schemes have not been disclosed as these are not comparable with other schemes.}$
- 2. Returns of only those schemes that have completed six months been given.





Fund - Manager wise Scheme Performance

BOI AXA Ultra Short Duration Fund - Regular Plan - Growth Option - PERFORMANCE (as on October 29, 2021)

Fund Manager - Mithraem Bharucha				Current Value of Standard Investment of ₹ 10000 in the			
Period [®]	Scheme Returns (%) ^	Benchmark Returns (CRISIL Liquid Fund Index) (%)	Additional Benchmark Returns (CRISIL 1 Year T-bill Index) (%)	Scheme Returns (₹)	Benchmark Returns (CRISIL Liquid Fund Index) (₹)	Additional Benchmark Returns (CRISIL 1 Year T-bill Index) (₹)	
1 year	3.0577%	3.5458%	3.5070%	10,306	10,355	10,351	
3 years	5.4923%	5.2445%	6.0128%	11,738	11,656	11,913	
5 years	6.3721%	5.9510%	6.0120%	13,623	13,356	13,394	
Since inception*	7.3435%	7.0393%	6.4638%	25,661	24,711	23,001	

[^] Past performance may or may not be sustained in the future. *Date of Allotment - July 16, 2008.

@ In case, the start date or the end date of the concerned period is a non-business day, the NAV of the previous business day is considered for computation of returns.

- 1. Mr. Mithraem Bharucha has been managing this scheme w.e.f. August 17, 2021. In addition to this, he manages 3 open ended scheme, and co-manages 1 open ended scheme of BOI AXA Mutual Fund.
- 2. Period for which scheme's performance has been provided is computed basis on last day of the Month-end preceding the date of publication.
- 3. Different plans shall have a different expense structure. The performance details provided herein are of Regular plan.

BOI AXA Liquid Fund - Regular Plan - Growth Option - PERFORMANCE (as on October 31, 2021)

Fund Manager - Mithraem Bharucha				Current Value of Standard Investment of ₹ 10000 in the			
Period [®]	Scheme Returns (%) ^	Benchmark Returns (CRISIL Liquid Fund Index) (%)	Additional Benchmark Returns (CRISIL 1 Year T-bill Index) (%)	Scheme Benchmark Returns (CRISIL Liquid Returns (₹) Fund Index) (CRISIL 1 Year T-t			
7 Days	2.6086%	2.8503%	-0.5861%				
15 Days	2.7103%	2.8550%	0.1837%	Not Applicable			
30 Days	3.1662%	3.3481%	1.4313%				
1 year	3.1500%	3.5473%	3.5098%	10,315	10,355	10,351	
3 years	4.8053%	5.2418%	6.0090%	11,513	11,658	11,915	
5 years	5.6666%	5.9472%	6.0093%	13,175	13,351	13,390	
Since inception*	6.7766%	7.0379%	6.4627%	23,925	24,716	23,006	

[^] Past performance may or may not be sustained in the future. *Date of Allotment - July 16, 2008.

@ In case, the start date or the end date of the concerned period is a non-business day, the NAV of the previous business day is considered for computation of returns.

- 1. Mr. Mithraem Bharucha has been managing this scheme w.e.f. August 17, 2021. In addition to this, he manages 3 open ended scheme, and co-manages 1 open ended scheme of BOI AXA Mutual Fund.
- 2. Period for which scheme's performance has been provided is computed basis on last day of the Month-end preceding the date of publication.
- 3. Different plans shall have a different expense structure. The performance details provided herein are of Regular plan.

Notes

- 1. The details & returns for close ended schemes have not been disclosed as these are not comparable with other schemes.
- 2. Returns of only those schemes that have completed six months been given.

